# What can students gain by switching to R?

Transitionary Student Perspective | Rebecca Lai

## About Me

- Adult returner to education:
  - Left school at 16
  - Non-conventional path to my degree
  - Scared of maths!
- Undergraduate at Glasgow
- Current Postgraduate:
  - MSc Research Methods of Psychological Science
  - ESRC funding nominee, Psychology Pathway



## SPSS Period

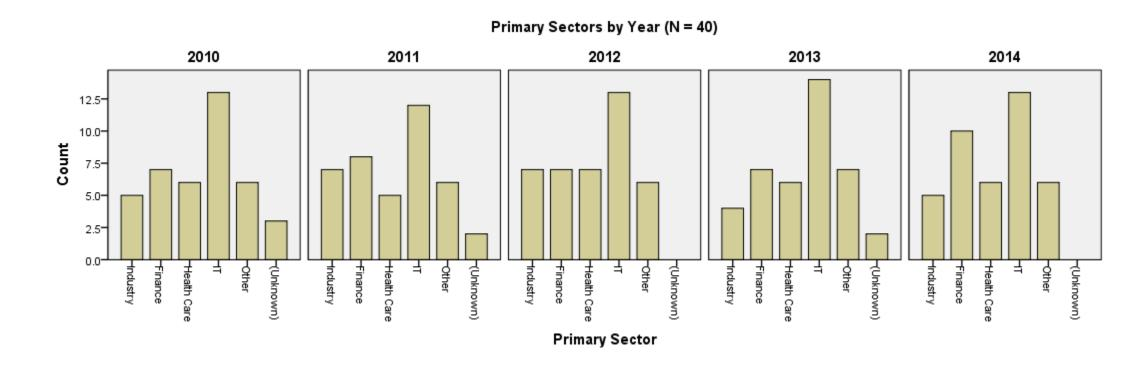
- Awareness of the tests underlying the tasks we were asked to perform.
- Point-and-click methoddisconnected from the tests.
- Learning SPSS with cookbook style statistics.



## SPSS Period

## Results:

Mediocre performance, little understanding and beige graphs.



- Department transition started around 2015/2016.
- Our junior honours given the choice between SPSS and R.
- Reproducibility: can see all the steps!
- Teaching the GLM, not individual "recipes".
- Increased demand from students for statistics!



Jeff Miller and Patricia Haden<sup>2</sup>

Copyright (©) 1988–1990, 1998–2001, 2006, 2013. Version: February 14, 2013



Dale Barr @dalejbarr · 16 Feb 2016

Replying to @Eavanmac

@Eavanmac @lam\_bis when I heard there was a FB campaign about stats, this was the first image that came to mind



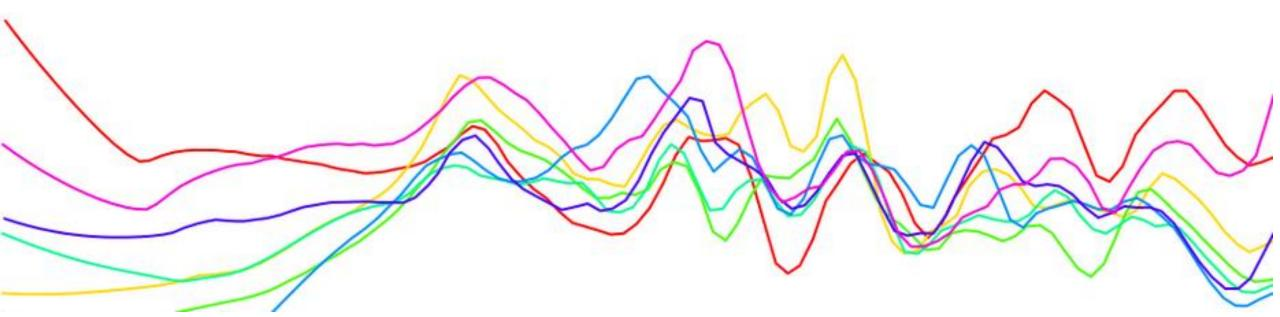
1





## Results:

An understanding of the framework that underlies the statistical tools we use. Got a bit better. No more *beige*.



- Extra work for staff (in the short term).
- Alleviated by encouragement of peersupport:
  - Collaborative learning.
- Learning by teaching.
- Large online support community.
- Peer Assisted Learning (PAL).
- Slack.





Oct 31st, 2017 at 1:48 PM in #the research cycle

Anyone who can help me with the Q10? when I try to use distinct(user\_id) function to remove the duplicate user\_id, why the other values also be removed as well and only user\_id column be left?

2 replies



#### rebeccalai 4 months ago

distinct() has an argument you need to insert to keep all the cols. It's in the help documentation for that function.



4 months ago

Got it, thanks!





Feb 8th at 1:47 PM

in #r\_help

in the level 2 lab homework for next week I'm having some trouble loading in the 'ez library'. it says 'Error in library("ez"): there is no package called 'ez" does anyone have the same issue or know how i can fix this

5 replies




#### Tommaso 25 days ago

- 1. Type: install.packages("ez") in the console.
- 2. press the Enter button.



## Altered Perceptions

- A whole system of interconnected principles that could be understood.
  - Reflected in the R, not completely compartmentalised.
- Re-engagement with the material with a positive attitude and less fear.
  - Fun challenge, not inescapable horror!
- Great preparation for postgrad:
  - Getting used to coding!
  - Teaching and communication.



## Conclusions

### Better statistics skills:

- GLM teaching supported by R and Open Science.
- Increased engagement with materials.
- More efficient use of staff time through Slack.
- Learning through teaching and discussion with peers.

## Better communication skills:

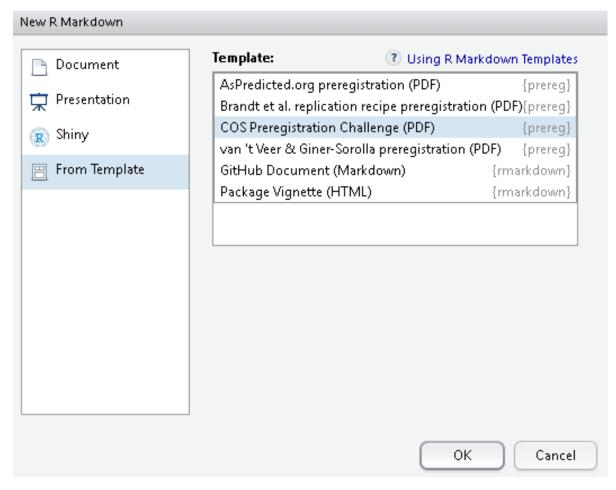
- Written and verbal communication skills developed through peer support.
- Scientific communication through better understanding of stats, Open Science and data visualisation.

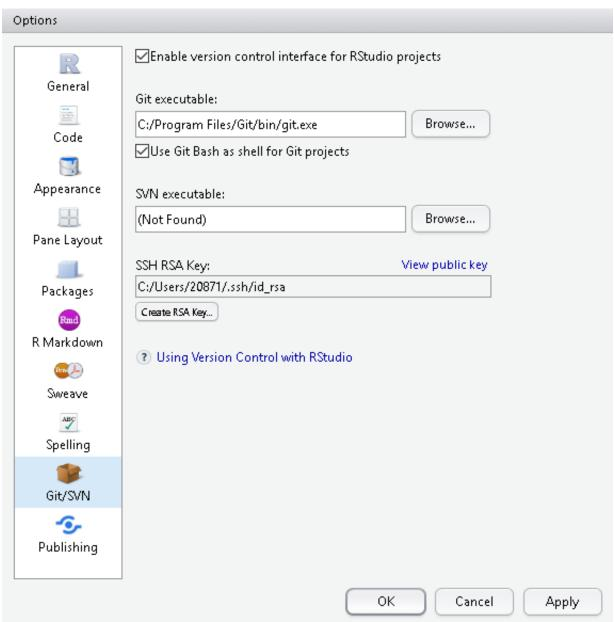


## Appendix A: Model Formulae

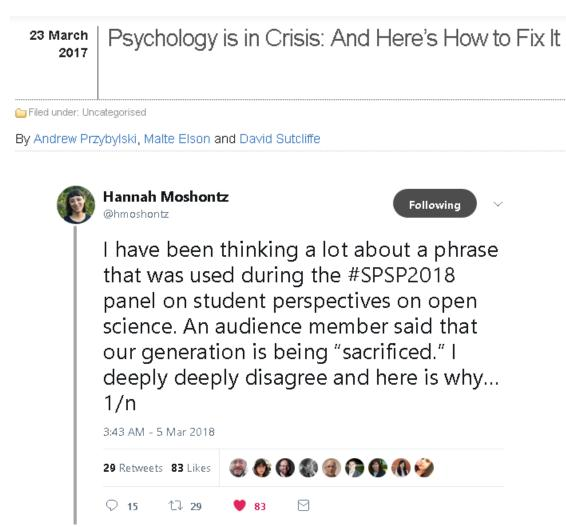
$$\hat{y} = \beta_0 + \beta_1 x_1 + \beta_2 x_2 + \dots + \beta_k x_k$$

## Appendix B: Open Science Ready!





## Appendix C: Open Science Ready!



- Misunderstanding of our goals.
- Ways of working evolve.
  Some tools are more compatible with other ways of working.
- Choosing to do ethically right things can have detrimental affects on young careers.
- Changes to incentive structures.